# A&P 03 Cellular Level of Organization MCQ


Author: OpenStax College

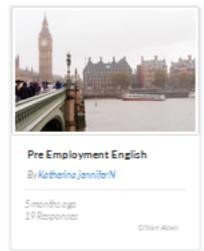
Published 2014

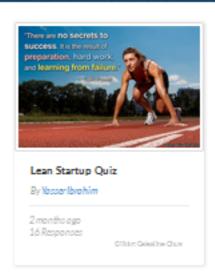
# Create, Share, and Discover Online Quizzes.

QuizOver.com is an intuitive and powerful online quiz creator. learn more

Join QuizOver.com







Powered by QuizOver.com

The Leading Online Quiz & Exam Creator

Create, Share and Discover Quizzes & Exams

http://www.quizover.com

## Disclaimer

All services and content of QuizOver.com are provided under QuizOver.com terms of use on an "as is" basis, without warranty of any kind, either expressed or implied, including, without limitation, warranties that the provided services and content are free of defects, merchantable, fit for a particular purpose or non-infringing.

The entire risk as to the quality and performance of the provided services and content is with you.

In no event shall QuizOver.com be liable for any damages whatsoever arising out of or in connection with the use or performance of the services.

Should any provided services and content prove defective in any respect, you (not the initial developer, author or any other contributor) assume the cost of any necessary servicing, repair or correction.

This disclaimer of warranty constitutes an essential part of these "terms of use".

No use of any services and content of QuizOver.com is authorized hereunder except under this disclaimer.

The detailed and up to date "terms of use" of QuizOver.com can be found under:

http://www.QuizOver.com/public/termsOfUse.xhtml

## eBook Content License

# Anatomy & Physiology MCQ. OpenStax College. http://cnx.org/content/col11496/1.6/

Creative Commons License

Attribution-NonCommercial-NoDerivs 3.0 Unported (CC BY-NC-ND 3.0)

http://creativecommons.org/licenses/by-nc-nd/3.0/

You are free to:

Share: copy and redistribute the material in any medium or format

The licensor cannot revoke these freedoms as long as you follow the license terms.

Under the following terms:

Attribution: You must give appropriate credit, provide a link to the license, and indicate if changes were made. You may do so in any reasonable manner, but not in any way that suggests the licensor endorses you or your use.

NonCommercial: You may not use the material for commercial purposes.

NoDerivatives: If you remix, transform, or build upon the material, you may not distribute the modified material.

No additional restrictions: You may not apply legal terms or technological measures that legally restrict others from doing anything the license permits.

MCQ
ons

Copyright (c) 2009-2015 all rights reserved

4.1.1. Because they are embedded within the membrane, ion channels are exa...

## Author: OpenStax College

Because they are embedded within the membrane, ion channels are examples of \_\_\_\_\_\_

Please choose only one answer:

- receptor proteins
- integral proteins
- peripheral proteins
- glycoproteins

Check the answer of this question online at QuizOver.com:

Question: Because they are embedded within the OpenStax College Anatomy Quest

#### Flashcards:

http://www.quizover.com/flashcards/because-they-are-embedded-within-the-openstax-college-anatomy-quest?pdf=1505

## Interactive Question:

http://www.quizover.com/question/because-they-are-embedded-within-the-openstax-college-anatomy-quest?pdf=1505

4.1.2. The diffusion of substances within a solution tends to move those s...

A	_	<b>-</b>	<b>~</b>	
Author:	()nen	Stay	( :nll	PUP

The diffusion of substances within a solution tends to move those substances \_\_\_\_\_\_ their \_\_\_\_\_ gradient.

Please choose only one answer:

- up; electrical
- up; electrochemical
- · down; pressure
- down; concentration

Check the answer of this question online at QuizOver.com:

Question: The diffusion of substances within a OpenStax College Anatomy Quest

Flashcards:

http://www.quizover.com/flashcards/the-diffusion-of-substances-within-a-openstax-college-anatomy-quest?pdf=1505

Interactive Question:

http://www.quizover.com/question/the-diffusion-of-substances-within-a-openstax-college-anatomy-quest?pdf=1505

4.1.3. Ion pumps and phagocytosis are both examples of
Author: OpenStax College
Ion pumps and phagocytosis are both examples of
Please choose only one answer:
• endocytosis
passive transport
active transport
facilitated diffusion
Check the answer of this question online at QuizOver.com: Question: Ion pumps and phagocytosis are both examples OpenStax College Anatomy
Flashcards: <a href="http://www.quizover.com/flashcards/ion-pumps-and-phagocytosis-are-both-examples-openstax-college-anatomy?pdf=1505">http://www.quizover.com/flashcards/ion-pumps-and-phagocytosis-are-both-examples-openstax-college-anatomy?pdf=1505</a>
Interactive Question: http://www.quizover.com/question/ion-pumps-and-phagocytosis-are-both-examples-openstax-college-anatomy?pdf=1505

4.1.4. Choose the answer that best completes the following analogy: Diffus...

Author:	<b>OpenStax</b>	College
Author.	Opensiax	College

Choose the answer that best completes the following analogy: Diffusion is to \_\_\_\_\_ as endocytosis is to

Please choose only one answer:

- filtration; phagocytosis
- · osmosis; pinocytosis
- solutes; fluid
- gradient; chemical energy

Check the answer of this question online at QuizOver.com:

Question: Choose the answer that best completes the OpenStax College Anatomy

Flashcards:

http://www.quizover.com/flashcards/choose-the-answer-that-best-completes-the-openstax-college-anatomy?pdf=1505

Interactive Question:

http://www.quizover.com/question/choose-the-answer-that-best-completes-the-openstax-college-anatomy?pdf=1505

4.1.5. Choose the term that best completes the following analogy: Cytoplas...

## Author: OpenStax College

Choose the term that best completes the following analogy: Cytoplasm is to cytosol as a swimming pool containing chlorine and flotation toys is to \_\_\_\_\_\_.

Please choose only one answer:

- the walls of the pool
- the chlorine
- · the flotation toys
- the water

Check the answer of this question online at QuizOver.com:

Question: Choose the term that best completes the OpenStax College Anatomy

#### Flashcards:

http://www.quizover.com/flashcards/choose-the-term-that-best-completes-the-openstax-college-anatomy?pdf=1505

#### Interactive Question:

http://www.quizover.com/question/choose-the-term-that-best-completes-the-openstax-college-anatomy?pdf=1505

## 4.1.6. The rough ER has its name due to what associated structures?

# Author: OpenStax College

The rough ER has its name due to what associated structures?

Please choose only one answer:

- Golgi apparatus
- ribosomes
- lysosomes
- proteins

Check the answer of this question online at QuizOver.com:

Question: The rough ER has its name due to what OpenStax College Anatomy Quest

#### Flashcards:

http://www.quizover.com/flashcards/the-rough-er-has-its-name-due-to-what-openstax-college-anatomy-quest?pdf=1505

## Interactive Question:

http://www.quizover.com/question/the-rough-er-has-its-name-due-to-what-openstax-college-anatomy-quest?pdf=1505

## 4.1.7. Which of the following is a function of the rough ER?

# Author: OpenStax College

Which of the following is a function of the rough ER?

Please choose only one answer:

- production of proteins
- detoxification of certain substances
- synthesis of steroid hormones
- regulation of intracellular calcium concentration

Check the answer of this question online at QuizOver.com:

Question: Which of the following is a function of OpenStax College Anatomy

Flashcards:

http://www.quizover.com/flashcards/which-of-the-following-is-a-function-of-openstax-college-anatomy?pdf=1505

Interactive Question:

http://www.quizover.com/question/which-of-the-following-is-a-function-of-openstax-college-anatomy?pdf=1505

4.1.8. Which of the following is a feature common to all three components ...

## Author: OpenStax College

Which of the following is a feature common to all three components of the cytoskeleton?

Please choose only one answer:

- They all serve to scaffold the organelles within the cell.
- They are all characterized by roughly the same diameter.
- They are all polymers of protein subunits.
- They all help the cell resist compression and tension.

Check the answer of this question online at QuizOver.com:

Question: Which of the following is a feature common OpenStax College Anatomy

#### Flashcards:

http://www.quizover.com/flashcards/which-of-the-following-is-a-feature-common-openstax-college-anatomy?pdf=1505

#### Interactive Question:

http://www.quizover.com/question/which-of-the-following-is-a-feature-common-openstax-college-anatomy?pdf=1505

4.1.9. Which of the following organelles produces large quantities of ATP ...

## Author: OpenStax College

Which of the following organelles produces large quantities of ATP when both glucose and oxygen are available to the cell?

Please choose only one answer:

- mitochondria
- peroxisomes
- lysosomes
- ER

Check the answer of this question online at QuizOver.com:

Question: Which of the following organelles produces OpenStax College Anatomy

#### Flashcards:

http://www.quizover.com/flashcards/which-of-the-following-organelles-produces-openstax-college-anatomy?pdf=1505

#### Interactive Question:

http://www.quizover.com/question/which-of-the-following-organelles-produces-openstax-college-anatomy?pdf=1505

# 4.1.10. The nucleus and mitochondria share which of the following features?

## Author: OpenStax College

The nucleus and mitochondria share which of the following features?

Please choose only one answer:

- protein-lined membrane pores
- a double cell membrane
- the synthesis of ribosomes
- the production of cellular energy

Check the answer of this question online at QuizOver.com:

Question: The nucleus and mitochondria share which OpenStax College Anatomy

#### Flashcards:

http://www.quizover.com/flashcards/the-nucleus-and-mitochondria-share-which-openstax-college-anatomy?pdf=1505

#### Interactive Question:

http://www.quizover.com/question/the-nucleus-and-mitochondria-share-which-openstax-college-anatomy?pdf=1505

## 4.1.11. Which of the following structures could be found within the nucleolus?

# Author: OpenStax College

Which of the following structures could be found within the nucleolus?

Please choose only one answer:

- chromatin
- histones
- ribosomes
- nucleosomes

Check the answer of this question online at QuizOver.com:

Question: Which of the following structures could OpenStax College Anatomy

Flashcards:

http://www.quizover.com/flashcards/which-of-the-following-structures-could-openstax-college-anatomy?pdf=1505

Interactive Question:

http://www.quizover.com/question/which-of-the-following-structures-could-openstax-college-anatomy?pdf=1505

4.1.12. Which of the following sequences on a DNA molecule would be complem...

## Author: OpenStax College

Which of the following sequences on a DNA molecule would be complementary to GCTTATAT?

Please choose only one answer:

- TAGGCGCG
- ATCCGCGC
- CGAATATA
- TGCCTCTC

Check the answer of this question online at QuizOver.com:

Question: Which of the following sequences on a DNA OpenStax College Anatomy

Flashcards:

http://www.quizover.com/flashcards/which-of-the-following-sequences-on-a-dna-openstax-college-anatomy?pdf=1505

Interactive Question:

http://www.quizover.com/question/which-of-the-following-sequences-on-a-dna-openstax-college-anatomy?pdf=1505

# 4.1.13. Place the following structures in order from least to most complex ...

#### Author: OpenStax College

Place the following structures in order from least to most complex organization: chromatin, nucleosome, DNA, chromosome

#### Please choose only one answer:

- DNA, nucleosome, chromatin, chromosome
- nucleosome, DNA, chromosome, chromatin
- DNA, chromatin, nucleosome, chromosome
- nucleosome, chromatin, DNA, chromosome

Check the answer of this question online at QuizOver.com:

Question: Place the following structures in order OpenStax College Anatomy

#### Flashcards:

http://www.quizover.com/flashcards/place-the-following-structures-in-order-openstax-college-anatomy?pdf=1505

#### Interactive Question:

http://www.quizover.com/question/place-the-following-structures-in-order-openstax-college-anatomy?pdf=1505

4.1.14. Which of the following is part of the elongation step of DNA synthe...

## Author: OpenStax College

Which of the following is part of the elongation step of DNA synthesis?

Please choose only one answer:

- pulling apart the two DNA strands
- attaching complementary nucleotides to the template strand
- untwisting the DNA helix
- none of the above

Check the answer of this question online at QuizOver.com:

Question: Which of the following is part of the OpenStax College Anatomy Quest

#### Flashcards:

http://www.quizover.com/flashcards/which-of-the-following-is-part-of-the-openstax-college-anatomy-quest?pdf=1505

#### Interactive Question:

http://www.quizover.com/question/which-of-the-following-is-part-of-the-openstax-college-anatomy-quest?pdf=1505

# 4.1.15. Which of the following is not a difference between DNA and RNA?

#### Author: OpenStax College

Which of the following is not a difference between DNA and RNA?

Please choose only one answer:

- DNA contains thymine whereas RNA contains uracil
- DNA contains deoxyribose and RNA contains ribose
- DNA contains alternating sugar-phosphate molecules whereas RNA does not contain sugars
- RNA is single stranded and DNA is double stranded

Check the answer of this question online at QuizOver.com:

Question: Which of the following is not a difference OpenStax College Anatomy

Flashcards:

http://www.quizover.com/flashcards/which-of-the-following-is-not-a-difference-openstax-college-anatomy?pdf=1505

Interactive Question:

http://www.quizover.com/question/which-of-the-following-is-not-a-difference-openstax-college-anatomy?pdf=1505

4.1.16. Transcription and translation take place in the and
Author: OpenStax College
Transcription and translation take place in the and, respectively.
Please choose only one answer:  nucleus; cytoplasm nucleolus; nucleus nucleolus; cytoplasm cytoplasm; nucleus
Check the answer of this question online at QuizOver.com:  Question: Transcription and translation take place OpenStax College Anatomy
Flashcards: http://www.quizover.com/flashcards/transcription-and-translation-take-place-openstax-college-anatomy?pdf=1505
Interactive Question: http://www.quizover.com/question/transcription-and-translation-take-place-openstax-college-anatomy?pdf=1505

4.1.17. How many "letters" of an RNA molecule, in sequence, does it take to...

## Author: OpenStax College

How many "letters" of an RNA molecule, in sequence, does it take to provide the code for a single amino acid?

Please choose only one answer:

- 1
- 2
- 3
- 4

Check the answer of this question online at QuizOver.com:

Question: How many letters of an RNA molecule in OpenStax College Anatomy Quest

#### Flashcards:

http://www.quizover.com/flashcards/how-many-letters-of-an-rna-molecule-in-openstax-college-anatomy-quest?pdf=1505

#### Interactive Question:

http://www.quizover.com/question/how-many-letters-of-an-rna-molecule-in-openstax-college-anatomy-quest?pdf=1505

# 4.1.18. Which of the following is not made out of RNA?

## Author: OpenStax College

Which of the following is not made out of RNA?

Please choose only one answer:

- the carriers that shuffle amino acids to a growing polypeptide strand
- the ribosome
- the messenger molecule that provides the code for protein synthesis
- the intron

Check the answer of this question online at QuizOver.com:

Question: Which of the following is not made out of OpenStax College Anatomy

#### Flashcards:

http://www.quizover.com/flashcards/which-of-the-following-is-not-made-out-of-openstax-college-anatomy?pdf=1505

#### Interactive Question:

http://www.quizover.com/question/which-of-the-following-is-not-made-out-of-openstax-college-anatomy?pdf=1505

4.1.19. Which of the following phases is characterized by preparation for D...

# Author: OpenStax College

Which of the following phases is characterized by preparation for DNA synthesis?

Please choose only one answer:

- G0
- G1
- G2
- S

Check the answer of this question online at QuizOver.com:

Question: Which of the following phases is characterized OpenStax College Anatomy

#### Flashcards:

http://www.quizover.com/flashcards/which-of-the-following-phases-is-characterized-openstax-college-anatom?pdf=1505

#### Interactive Question:

http://www.quizover.com/question/which-of-the-following-phases-is-characterized-openstax-college-anatom?pdf=1505

4.1.20. A mutation in the gene for a cyclin protein might result in which o...

## Author: OpenStax College

A mutation in the gene for a cyclin protein might result in which of the following?

Please choose only one answer:

- a cell with additional genetic material than normal
- cancer
- a cell with less genetic material than normal
- · any of the above

Check the answer of this question online at QuizOver.com:

Question: A mutation in the gene for a cyclin protein OpenStax College Anatomy

#### Flashcards:

http://www.quizover.com/flashcards/a-mutation-in-the-gene-for-a-cyclin-protein-openstax-college-anatomy?pdf=1505

#### Interactive Question:

http://www.quizover.com/question/a-mutation-in-the-gene-for-a-cyclin-protein-openstax-college-anatomy?pdf=1505

## 4.1.21. What is a primary function of tumor suppressor genes?

## Author: OpenStax College

What is a primary function of tumor suppressor genes?

Please choose only one answer:

- stop all cells from dividing
- stop certain cells from dividing
- help oncogenes produce oncoproteins
- allow the cell to skip certain phases of the cell cycle

Check the answer of this question online at QuizOver.com:

Question: What is a primary function of tumor OpenStax College Anatomy Quest

#### Flashcards:

http://www.quizover.com/flashcards/what-is-a-primary-function-of-tumor-openstax-college-anatomy-quest?pdf=1505

#### Interactive Question:

http://www.quizover.com/question/what-is-a-primary-function-of-tumor-openstax-college-anatomy-quest?pdf=1505

## 4.1.22. Arrange the following terms in order of increasing specialization: ...

#### Author: OpenStax College

Arrange the following terms in order of increasing specialization: oligopotency, pleuripotency, unipotency, multipotency.

#### Please choose only one answer:

- multipotency, pleuripotency, oligopotency, unipotency
- pleuripotency, oligopotency, multipotency unipotency
- oligopotency, pleuripotency, unipotency, multipotency
- pleuripotency, multipotency, oligopotency, unipotency

Check the answer of this question online at QuizOver.com:

Question: Arrange the following terms in order of OpenStax College Anatomy

#### Flashcards:

http://www.quizover.com/flashcards/arrange-the-following-terms-in-order-of-openstax-college-anatomy?pdf=1505

#### Interactive Question:

http://www.quizover.com/question/arrange-the-following-terms-in-order-of-openstax-college-anatomy?pdf=1505

4.1.23. Which type of stem cell gives rise to red and white blood cells?

# Author: OpenStax College

Which type of stem cell gives rise to red and white blood cells?

Please choose only one answer:

- endothelial
- epithelial
- hematopoietic
- mesenchymal

Check the answer of this question online at QuizOver.com:

Question: Which type of stem cell gives rise to red OpenStax College Anatomy

#### Flashcards:

http://www.quizover.com/flashcards/which-type-of-stem-cell-gives-rise-to-red-openstax-college-anatomy?pdf=1505

## Interactive Question:

http://www.quizover.com/question/which-type-of-stem-cell-gives-rise-to-red-openstax-college-anatomy?pdf=1505

## 4.1.24. What multipotent stem cells from children sometimes banked by parents?

## Author: OpenStax College

What multipotent stem cells from children sometimes banked by parents?

Please choose only one answer:

- fetal stem cells
- · embryonic stem cells
- · cells from the umbilical cord and from baby teeth
- hematopoietic stem cells from red and white blood cells

Check the answer of this question online at QuizOver.com:

Question: What multipotent stem cells from children OpenStax College Anatomy

#### Flashcards:

http://www.quizover.com/flashcards/what-multipotent-stem-cells-from-children-openstax-college-anatomy?pdf=1505

#### Interactive Question:

http://www.quizover.com/question/what-multipotent-stem-cells-from-children-openstax-college-anatomy?pdf=1505